





FORD TRANSIT COURIER 24-

For price information, mounting time and content in our van racking packages, scan the QR code on the first page.

















FORD TRANSIT CONNECT L1 23-

For price information, mounting time and content in our van racking packages, scan the QR code on the first page.


















FORD TRANSIT CONNECT L2 23-

For price information, mounting time and content in our van racking packages, scan the QR code on the first page.


















FORD TRANSIT CUSTOM L1

For price information, mounting time and content in our van racking packages, scan the QR code on the first page.

















FORD TRANSIT CUSTOM L2

For price information, mounting time and content in our van racking packages, scan the QR code on the first page.

















FORD TRANSIT L2H2

For price information, mounting time and content in our van racking packages, scan the QR code on the first page.



















FORD TRANSIT L3H2

For price information, mounting time and content in our van racking packages, scan the QR code on the first page.



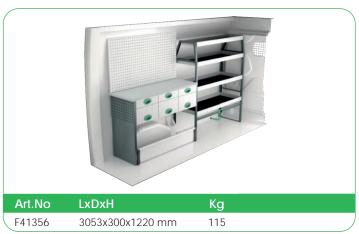















FORD RANGER

For price information, mounting time and content in our van racking packages, scan the QR code on the first page.



On electric and hybrid vans we recommend mounting by an experienced installer. Batteries and cable harnesses for approximately 400 volt must be taken in consideration. Cost of a floor may be added.





GENERALLY

The kits include what you see in the drawing as well as installation parts, rubber mats to all shelves and foam to the drawers.

System Edström Bilinredningar AB is certified according to SS-EN ISO 9001:2015 to secure the administrative quality and to give us the possibility to keep a high accuracy on deliveries.

All material used in System Edström can be recycled to 100%. We are also certified according to SS-EN ISO 14001:2015.



REMEMBER

Now that you have chosen to have System Edström in your vehicle you have taken the first and most important step to make your mobile workshop safe and functional. From here on it is up to you how safe and functional your working place will be.

Remember;

You as the driver has the full responsibility if you or any one else is injured if the cargo is poorly secured. It is also your responsibility to make sure that the interior is mounted in the safest way possible whatever your choice of workshop, even if they are professionals with knowhow and long experience.

Make sure NOT to exceed the maximum payload of the vehicle.




SECURITY

We crash test our racking continuously at RISE Research Institute of Sweden AB. The crash tests are carried out according to the standard INRS NS 286 which applies to van racking.

Other types of tests are also carried out at test institutes, for example shake tests that simulate several years of use on the road. We also carry out our own tensile and pressure tests, to check, for example, the strength of load securing products.

Find out more about our company and products at www.systemedstrom.com.





			Vice			
Depth	Width	Height		Kg	Part.No	
360	135	140		10,3	5004	

The forged vice is complete with pipe jaw and turning plate. Max opening 140 mm.



Vice Holders						
Depth	Width	Height	\Rightarrow	Kg	Part.No	
1110	170	195	600	9,4	5012	
1110	170	80	600	8,9	5013	


Plate measurement 170x158 mm. Cover 2950 is included.



Gas bottle holder adjustable

Depth	Width	Height	Tube \emptyset	Kg	Part.No	
150	300	97	< 300	0,9	2910	

Liquefied petroleum gas P6 (bottles with 320 mm \varnothing can be stored after modification).








Pegboard tray

Depth	Width	Height	Kg	Part.No	
82	200	80	0,5	4360	
82	285	102	0,8	4362	
122	455	122	1,5	4364	
153	179	575	3,0	4370	

A number of different trays that solve (almost) all storage problems.





Internal ladder holder

Length	Kg	Part.No
2400	5,5	T8900

Store your ladder on the inside of the roof, pull it back to the rear door in a simple operation. The aluminum rail comes in two parts with a joining piece.





Hose/Cable rack					
Depth	Width	Height	Kg	Part.No	
79	267	168	0,5	4077	
		Tub	e holder		
66	194	123	0,4	4349	



		Univ	versal hook		
Depth	Width	Height	Kg	Part.No	
85	80	100	0,2	4356	
61	83	55	0,1	4357	

Simplicity at its best, heavy duty hooks, to be mount on a pegboard or hang it on the edge of a shelf.



Plastic bin for shelves						
Depth	Width	Height	Kg	Part.No		
300	145	154	0,4	3050		
300	235	154	0,5	3052		
470	145	154	0,5	3055		
470	235	154	0,5	3057		

Transparant lid for plastic bins


Depth	Width	Fits	Kg	Part.No	
300	150	3050	0,2	3060	
300	240	3052	0,2	3062	
470	150	3055	0,2	3065	
470	240	3057	0,4	3067	

Dividers for plastic bins

Width	Height	Fits	Part.No
140	154	3050 ,55	3070
230	154	3052, 57	3072



Depth	Kg	Part.No	
300	0,1	3081	
470	0,2	3082	



		Clo	othes hook		
Depth	Width	Height	Kg	Part.No	
31	295	40	0,3	2706	
31	465	40	0,5	2708	

We call it a clothes hook but, needless to say, you can use it to hang up whatever you want on it.

Strap with brackets



Information	Width	Part.No	
1200 mm, nylon strap	25	4365	
1000 mm, elastic strap	25	4366	
The brackets will fit on our peaboards.			

















Accessory package No. 1	Accessory package No. 2	Accessory package No. 3
CONTRACTOR OF THE PARTY OF THE	V.V.	
Art Nr	Art Nr	Art Nr
F11001	F11002	F11004
Pegboard not included.	Pegboard not included.	Pegboard not included.







www.systemedstrom.com



SYSTEM EDSTRÖM BILINREDNINGAR AB Raseborgsgatan 11 164 74 Kista Sweden CONTACT
Order +46 (0) 10 102 95 00
Sales +46 (0) 10 102 95 01
Switchboard +46 (0) 8 590 920 20
info@edstrom.se